# **UESP05K**

# **Ultra fast Plastic Power Rectifiers**

VOLTAGE: 800V CURRENT: 5.0A



#### **FEATURE**

- Plastic package has Underwriters Laboratories Flammability Classification 94V-0
- Ideally suited for use in very high frequency switching power supplies, inverters and as free wheeling diodes
- Ultra fast recovery time for high efficiency
- · Excellent high temperature switching
- Glass passivated junction
- •High voltage and high reliability
- · High speed switching
- · Low forward voltage

#### **MECHANICAL DATA**

Case: JEDEC TO-220 molded plastic body over

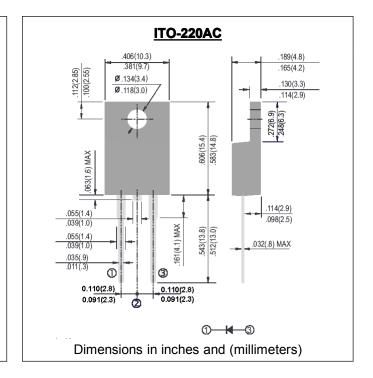
passivated chip

Terminals: Plated axial leads, solderable per

MIL-STD-750, Method 2026

Polarity: Color band denotes cathode end

Mounting Position: Any



## MAXIMUM RATINGS AND ELECTRICAL CHARACTERISTICS

(single-phase, half-wave, 60HZ, resistive or inductive load rating at 25°C, unless otherwise stated)

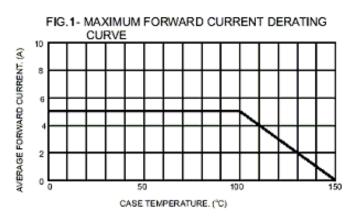
	SYMBOL	UESP05K	units
Maximum Recurrent Peak Reverse Voltage	Vrrm	800	V
Maximum RMS Voltage	Vrms	560	V
Maximum DC blocking Voltage	Vdc	800	V
Maximum Average Forward Rectified at Tc =100°C	If(av)	5.0	А
Peak Forward Surge Current 8.3ms single half sine-wave superimposed on rated load	Ifsm	60	А
Maximum Forward Voltage at rated Forward Current and 25°C at 5A	Vf	3.0	V
Maximum Reverse Recovery Time (Note 1)	Trr	35	nS
Typical thermal resistance junction to case	R θ Jc	5.0	°C/W
Maximum DC Reverse Current Ta =25°C at rated DC blocking voltage Ta =125°C	lr	10 100	μ <b>Α</b> μ <b>Α</b>
Storage and Operating Temperature Range	Tstg, Tj	-55 to +150	°C

#### Note:

1. Reverse Recovery Condition If =0.5A, Ir =1.0A, Irr =0.25A

Rev.1 www.gulfsemi.com

## **RATINGS AND CHARACTERISTIC CURVES UESP05K**



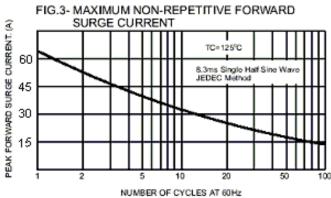


FIG.4- TYPICAL JUNCTION CAPACITANCE

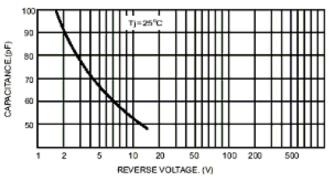


FIG.2 - TYPICAL REVERSE CHARACTERISTICS

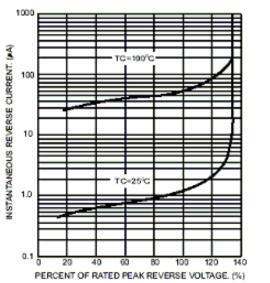


FIG.5-TYPICAL FORWARD CHARACTERISTICS

